



Prof. Dr.-Ing. Regine Gerike Chair of Integrated Transport Planning and Traffic Engineering "Friedrich List" Faculty of Transport and Traffic Sciences

Definitions of Traffic Safety





Subjective Perception



Figure [1]



Figure [2]





How to Define and Measure Traffic Safety? Subjective Perception

- self assessment ≠ behaviour, objective safety
- results of surveys dealing with perceived traffic safety show need for clarification
- responses are influenced by e.g. concern, expectation, information
- perceived safety as an important determinant for how people behave in traffic
- survey in Germany:How safe do people feel in traffic?



Figure [3] in % n (2010) = 1.680 , n (2016) = 2.061, n (2020) = 2.080

Perceived requirements on road users

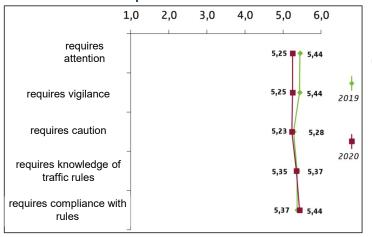


Figure [4]

n = 1.320, mean value (weighted) 1 = does apply at all

6 = fully applies





Traffic Conflict Technique – Definitions

Traffic Conflict Technique

 Observation of objectively defined parameters to capture traffic conflicts with the aim of estimating risks. (ERKE & GSTALTER, 1985)

Traffic conflict

- "A traffic conflict is an observable situation in which two or more road users approach each other in space and time to such an extent that there is a risk of collision if their movements remain unchanged."
 (AMUNDSEN & HYDEN 1977)
- Identification by critical action, e.g. changing in speed or direction in order to avoid a collision

Interaction

- Coordination of the behaviour of road users in order to avoid a collision when approaching each other in time and space
- Condition for the existence of a critical interaction: irregular behaviour by at least one involved road user (MAIER ET AL. 2015)





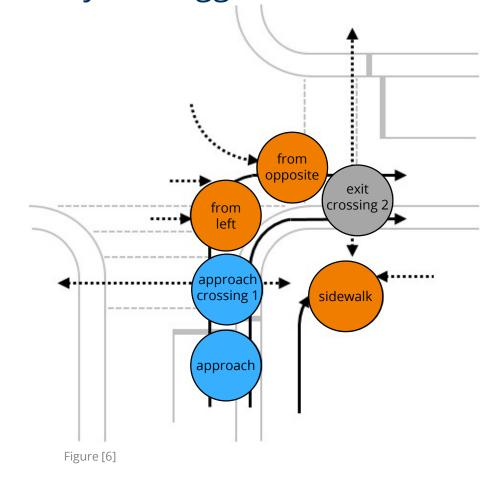
Traffic Conflict Technique – Pilot Test in Germany [Nistegge et al. 2020]

Right turn of cyclists while traffic light is red

- targets:
 - estimating impacts
 - defining conditions of use
- methodology:
 - literature research
 - choice of pilot intersections
 - before-after analysis, evaluation of the interactions between right turning cyclists and pedestrians/cyclists/vehicles



Figure [5]







Traffic Conflict Technique – Pilot Test in Germany

Right turn of cyclists while traffic light is red

- targets:
 - estimating impacts
 - defining conditions of use
- methodology:
 - literature research
 - choice of pilot intersections
 - before-after analysis, evaluation of the interactions between right turning cyclists and pedestrians/cyclists/vehicles
 - defined framework for the evaluation
 - 4 levels of interaction
 - possible reactions: brake, accelerate, get out of way, stop



Figure [5]

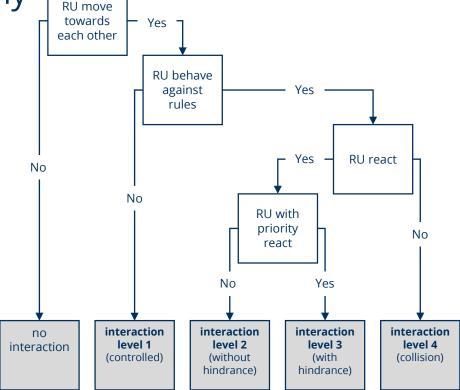


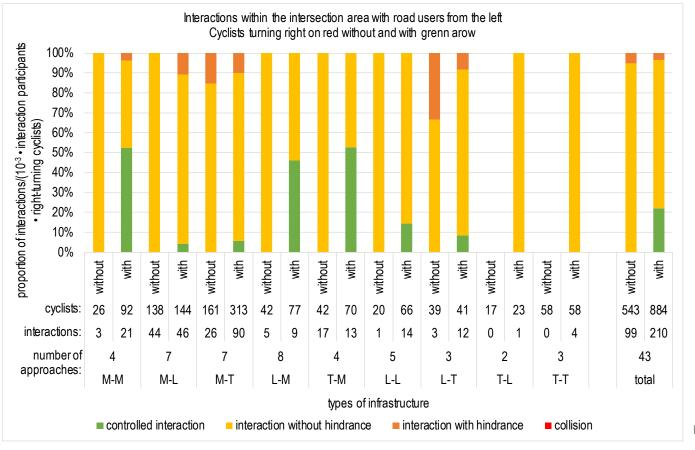
Figure [7] RU = Road User

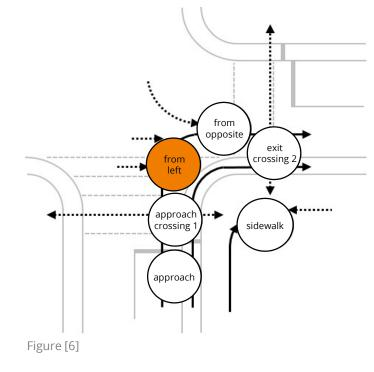




Traffic Conflict Technique – Pilot Test in Germany

Right turn of cyclists while traffic light is red





- M: Mixed traffic, no dedicated cycle facility, cyclists use the same space as motorised vehicles
- L: Cycle lanes, dedicated space for cyclists, separated from motorised traffic by marking
- T: Cycle track, separated cycle facility off-carriageway,
 - adjacent to the carriageway, physically separated from motorised traffic

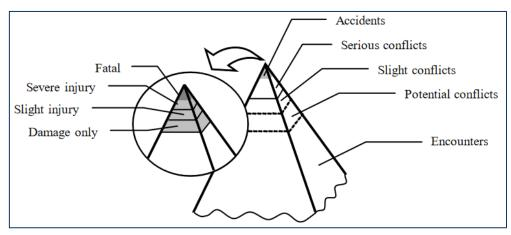
Figure [8]





How to Define and Measure Traffic Safety? Surrogate Safety Measures (SSM)

- theoretical background: safety pyramid, relation between severity and frequency of events
- objective measurement to determine the criticality of a situation
- based on objective criteria and defined thresholds
- research needs: how to define thresholds and validation



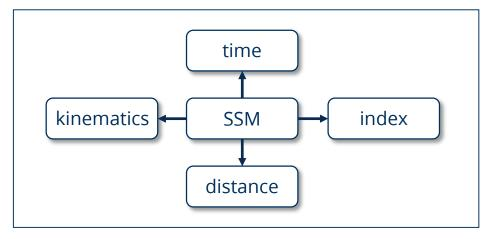


Figure [9]

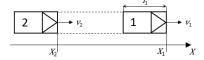




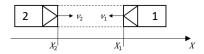
How to Define and Measure Traffic Safety? Surrogate Safety Measures (SSM)

- Time to Collision (TTC) as an example of a time-based indicator
- time remaining until collision if the involved road users change neither direction nor speed
- serious conflict when TTC < 1 sec as the usual threshold, collision when TTC = 0 sec

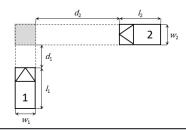
Collision of two vehicles moving in the same direction:



Collision of two vehicles approaching from opposite directions:



Collision of two vehicles crossing each other:



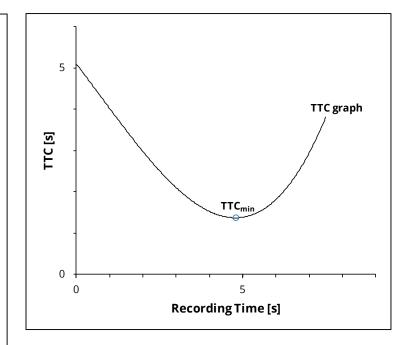


Figure [10], d = distance, l = length, v = speed, w = width





Traffic Conflict Technique - Sweden

- application of different indicators (SSM): Time-to-Accident and Conflicting Speed
- video observations (at least one week, possibly longer)
- classification of events into serious and non-serious events

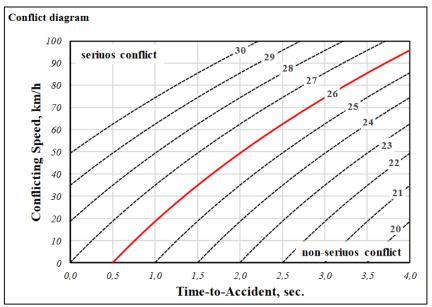


Figure [11]

other european traffic conflict techniques: Dutch, Finnish, Belgian, ...

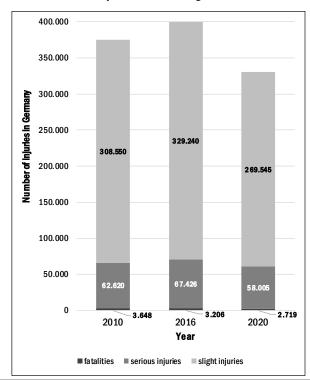


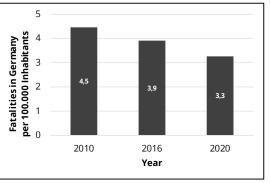


- accidents show actual risks
- reliable statistics
- limits: only accidents with driving traffic, unrecorded cases, ex-post analyses
- perceived traffic safety vs. accident data



n (2010) = 1.680 , n (2016) = 2.061, n (2020) = 2.080





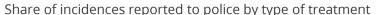
Source of data: Federal Statistical Office (Destatis)





Accidents - Underreporting - German Case Study [von Below 2020]

- recording by the police not complete (official accident data statistics)
- example study on underreporting of cycling accidents
 - analysis of data of cyclists injured in road accidents
 - from 23 hospitals
 - For all reported incidents:
 - > 58% are not reported to police
 - 12% are reported to police
 - > 30% of respondents did not answer this question
 - no insights on the number of unrecorded cases without hospitalisation when cyclists get slightly injured or not injured at all



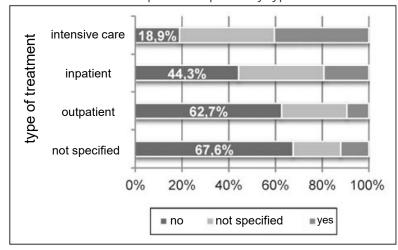


Figure [12]





Accidents – Underreporting – German Case Study [von Below 2020]

Share of incidences reported to police by constellation

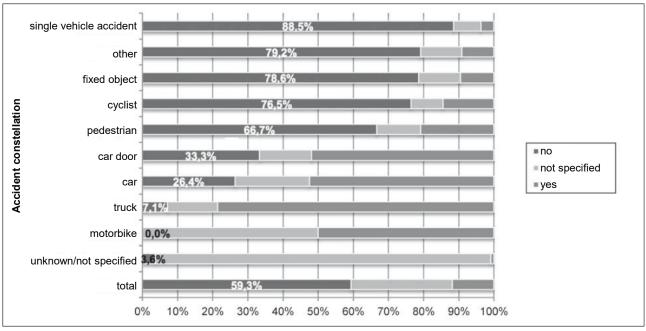



Figure [13]





How to Define and Measure Traffic Safety?Further Data Sources

- hospitals
- doctors
- workshops (mechanics)
- insurances







How to Define and Measure Traffic Safety? - Summary

	Accident Data	Conflicts, Near-Misses	Subjective Traffic Safety
strengths	 accidents show actual risks reliable statistics 	 larger number of conflicts compared to accidents (more reliable estimation of statistical parameters possible) complete, reliable observation possible, e.g. via video recordings complete process of conflict observable targeted recording according to specific conditions, constellations between road users possible application possible when accident data is insufficient 	perceived safety as important determinant of traffic behaviour
weaknesses	 only accidents with vehicle traffic underreporting ex-post analyses 	 identification of conflicts is subjective, influence of staff no reliable correlation between conflicts and accidents statements on traffic safety only based on the assessment of conflicts/interactions are not possible 	 self assessment ≠ behaviour, objective safety results of surveys on perceived traffic safety show need for communication, education responses are influenced by e.g. concern, expectation, information

- analysis of accident data as the the basis for traffic safety management
- analysis of conflicts/near-misses and surveys on subjective traffic safety as useful supplement





References

Amundsen, F. H.; Hyden, C. (Ed.) (1977): Proceedings from the first workshop on traffic conflicts. 26-27 September 1977, Oslo, Norway.

Erke, H.; Gstalter, H. (1985): *Verkehrskonflikttechnik : Handbuch für die Durchführung und Auswertung von Erhebungen.* Unfall- und Sicherheitsforschung Strassenverkehr. Bd. 52. Bremerhaven: Wirtschaftsverlag NW. DOI: https://doi.org/10.5282/ubm/epub.2556 (last access: 03-2022)

Maier, R.; Hantschel, S.; Ortlepp, J.; Butterwegge, P. (2015): *Sicherheit von Grünpfeilen*. Gesamtverband der Deutschen Versicherungswirtschaft e.V., Unfallforschung der Versicherer. Berlin. URL: http://udv.de/de/publikationen/forschungsberichte/sicherheit-gruenpfeilen (last access: 03-2022)

Niestegge, M.; Schüller, H.; Hantschel, S.; Schröter, B; Gerike, R. (2020): *Pilotversuch des Rechtsabbiegens von Rad Fahrenden bei Rot*. PTV Group/Technische Universität Dresden. Im Auftrag der BASt. Bericht zum Forschungsprojekt FE 82.0690/2017.

Statistisches Bundesamt Destatis (en: German Federal Statistical Office) (2021): URL Overview: https://www.destatis.de/DE/Home/_inhalt.html; URL Inhabitants: https://www.genesis.destatis.de/genesis//online?operation=table&code=12411-0001&bypass=true&levelid=1646041006365#abreadcrumb; URL Injuries: https://www-genesis.destatis.de/genesis//online?operation=table&code=46241-0007&bypass=true&levelid=1646041267188#abreadcrumb (last access: 03-2022)

Von Below, A. (2020): *Verkehrssicherheit von Radfahrern – Analyse sicherheitsrelevanter Motive, Einstellungen und Verhaltensweisen*. Bericht zum Forschungsprojekt F1100.4311016. Berichte der Bundesanstalt für Straßenwesen. Mensch und Sicherheit. Heft M 264. URL: https://bast.opus.hbz-nrw.de/frontdoor/index/index/docId/1626 (last access 02-2022)





List of Figures

[1] Image by <u>Tuấn Ngoc Huỳnh</u> from <u>Pixabay</u> (last access: 03-2022)

[2] Image by imagii from Pixabay (last access: 03-2022)

[3], [4]

Gesamtverband der Deutschen Versicherungswirtschaft e.V. (Ed.) (2020): Unfallforschung kompakt Nr. 105. Verkehrsklima in Deutschland 2020. Berlin. URL: https://udv.de/de/publikationen/unfallforschung-kompakt/verkehrsklima-deutschland-2020 (last access: 03-2022) (figures translated into English)

[5], [6], [7], [8]

Niestegge, M.; Schüller, H.; Hantschel, S.; Schröter, B; Gerike, R. (2020): *Pilotversuch des Rechtsabbiegens von Rad Fahrenden bei Rot.* PTV Group/Technische Universität Dresden. Im Auftrag der BASt. Bericht zum Forschungsprojekt FE 82.0690/2017. (figures translated into English)

[9] Hydén, C. (1987): *The development of a method for traffic safety evaluation: the Swedish traffic conflict technique*. Doctoral thesis. Lund University, Department of Traffic Planning and Engineering. Bulletin 70.

[10] Laureshyn, A.; Svensson, Å.; Hydén, C. (2010): *Evaluation of traffic safety, based on micro-level behavioural data: Theoretical framework and first implementation.* Accident Analysis and Prevention 42 (2010), DOI: https://doi.org/10.1016/j.aap.2010.03.021. (last access: 03-2022)

[11] Laureshyn, A.; Várhelyi, A. (2018): *The Swedish Traffic Conflict Technique. Observer's manual.* Lund University. URL: https://portal.research.lu.se/en/publications/the-swedish-traffic-conflict-technique-observers-manual (last access: 03-2022)

[12], [13] Von Below, A. (2020): *Verkehrssicherheit von Radfahrern – Analyse sicherheitsrelevanter Motive, Einstellungen und Verhaltensweisen*. Bericht zum Forschungsprojekt F1100.4311016. Berichte der Bundesanstalt für Straßenwesen. Mensch und Sicherheit. Heft M 264. URL: https://bast.opus.hbz-nrw.de/frontdoor/index/index/docId/1626 (last access 03-2022) (figures translated into English)

[14] RWB symbol: hospital on Wikimedia Commons (last access: 03-2022)

[15] Car Repair free icon (Freepik) on <u>flaticon</u> (last access: 03-2022)

[16] Versicherung Icon (Freepik) on <u>flaticon</u> (last access: 03-2022)





"Friedrich List" Faculty of Transport and Traffic Sciences Prof. Dr.-Ing. Regine Gerike Regine.gerike@tu-dresden.de



The European Commission's support for the production of this publication does not constitute an endorsement of the contents, which reflect the views only of the authors, and the Commission cannot be held responsible for any use which may be made of the information contained therein

Grant Agreement No.: 2019-1-PL01-K1203-065244







Licence notice



"Definitions of Traffic Safety" (2022)

by "Friedrich List" Faculty of Transport and Traffic Sciences, Chair of Integrated Transport Planning and Traffic Engineering,

Prof. Dr.-Ing. Regine Gerike, is licensed under a <u>Creative Commons Attribution 4.0 International Licence</u>.

The logos and figures are copyright protected and are not included in the free license.



